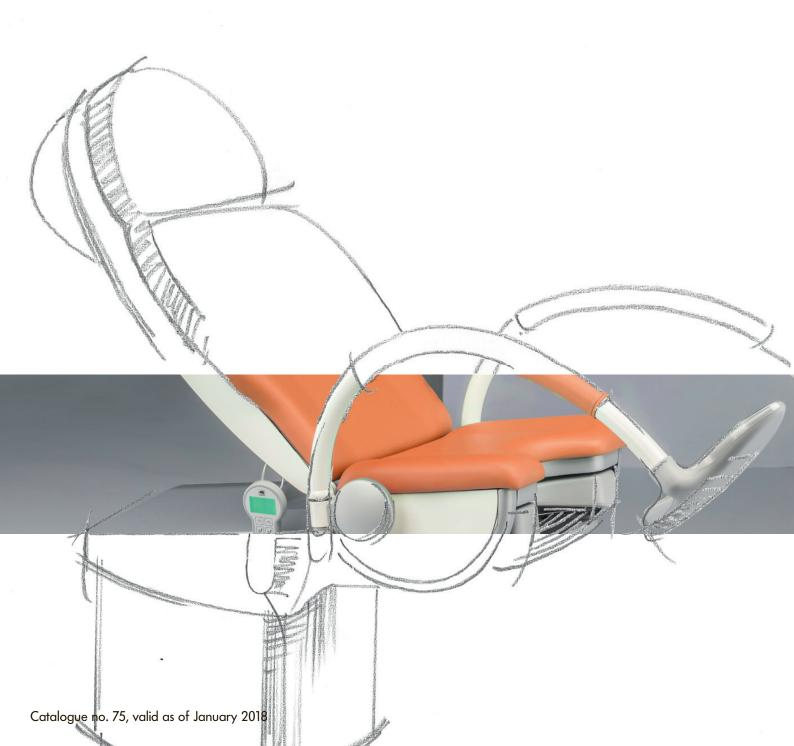


Gynaecology, Urology and Proctology The perfect equipment to meet all requirements





The range of SCHMITZ products for gynaecology, urology and proctology

medi-matic® Series 115 Examination and treatment chairs for gynaecology and rectoscopy/proctology	Page 6 - 19
VICAN® The Full HD Video Colposcope	Page 20 - 21
Examination and treatment chairs for urology/urodynamics	Page 22 - 25
CICO Examination and treatment chairs for gynaecology Examination and treatment chair for proctology	Page 26 - 35 Page 36 - 41
Orbit Mobile supply and disposal system Design examples	Page 42 - 53
Design examples and planning guides	Page 54 - 55

Colours

for powder coating, upholsteries and plastic elements

Page 56 - 59







Illustration: medi-matic® 115.7550.1 with vidan® 113.0002.0

Colours: Upholstery: apple green 94 Powder coating: pure white RAL 9010 Plastic elements: silver-grey



medi-matic[®] Series 115 more functionality, flexibility and comfort

The requirements of the everyday routine of hospitals and medical practices both in technical and economic terms have been of vital importance to the concept of medi-matic[®] 115. Needing less time for the optimal adjustment means having more time for your patients.

- Modern design adapted to ergonomic requirements
- Electromotive adjustment of foot supports (115.7550.1)
- Electromotive height, seat and back section adjustment via foot control
- Quick adjustment of examination positions within a few seconds
- Call up of all functions via remote control
- Saving of time and more comfort by memory function (115.7250.1 + 115.7550.1) and simultaneous movement of drive motors
- A low starting position allows the patient to take her seat easily – without the need of a foot step
- Easily detachable leg support systems especially advantageous for wheel chair patients and patient transfer
- An adjustable seat heating provides extra comfort
- Easy to keep clean and hygienic due to smooth and closed surfaces
- Plenty of colours available for a creatively designed finish
- Safe working load 200 kg



Illustration: 115.7550.1 with foot supports 101.4420.1, leg plate 101.4450.0 and head cushion 101.3720.0.

Colours: Upholstery: apple green 94 Powder coating: pure white RAL 9010 Plastic elements: silver-grey

Design: Rainer Schindhelm



The new and trendsetting control concept for the examination and treatment chairs medi-matic® 115.7250.1 and 115.7550.1

- Illuminated graphics display to indicate all chair functions
- Electronic diagnosis function
- 2 additional programmable keys e.g. for seat heating (gynaecology) or water inflow for basin with gyro flushing (urology) and triggering of a cold light source or a colposcope with integrated sockets 101.6800.0
- Storage and display of 8 memory positions (treatment positions/ physician's selection)
- Up to 50% reduction of adjustment times in 115.7250.1 and 115.7550.1 chairs
- Soft start-up and ergonomic movement of chair positionings
- Foot and hand operation for the control of all adjustments































Display colours:
Blue: Back section adjustment
Yellow: Seat adjustment
Green: Memory
White: Foot supports
The colour as displayed
indicates the foot control
mode.

Foot control for 115.7250.1 and 115.7550.1 with basin with gyro flushing
The water valve is controlled by an additional function key.



Foot control for 115.7250.1 and 115.7550.1: operation of the chair via foot control.







You have the choice – different leg support systems available





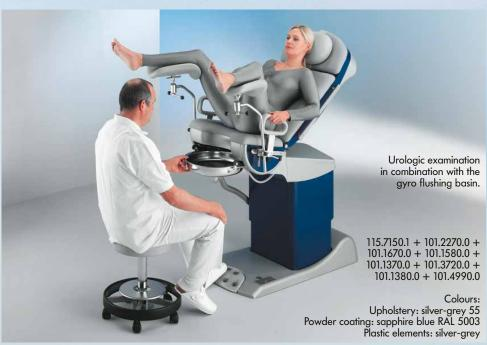






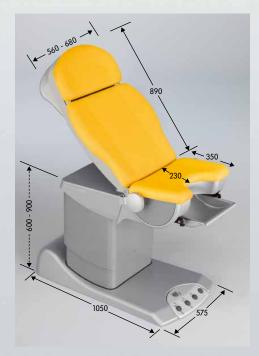






Note:
Please refer to page 12 of varimed catalogue no. 70
for our range of suitable swivel stools and examination seats.

medi-matic[®] Series 115 for gynaecology, rectoscopy/proctology and for urology/urodynamics €



Model No.

Description

115.7150.1 Examination and Treatment Chair

Electromotive adjustment of Trendelenburg position and back section, and in addition electromotive height adjustment from 600 – 900 mm, mounting height: 550 mm.

Activation of all functions by means of foot control.

115.7250.1 Examination and Treatment Chair

Electromotive adjustment of Trendelenburg position and back section, and in addition electromotive height adjustment from 600 – 900 mm, mounting height: 550 mm.

With memory function for storing of 8 positions.

Activation of all functions by means of hand and foot control.

115.7550.1 Examination and Treatment Chair

Electromotive adjustment of Trendelenburg position and back section, and in addition electromotive height adjustment from 600 – 900 mm, mounting height: 550 mm.

With memory function for storing of 8 positions.

Electromotive adjustment of foot supports.

(without foot supports/Please consider corresponding ref.-no. 101.4420.1

or Göpel-type leg supports 101.4550.0)

Activation of all functions by means of hand and foot control.

Basic equipment:



Rinsing basin, plastics, extensible.



Storage compartment for paper rolls.
Suitable for:
400 mm paper roll width,
Ø approx. 140 mm.
500 mm paper roll width,
Ø approx. 120 mm.



Removable seat padding for perfect cleaning and easy replacement.



Bracket for manual control unit made of 18/10 stainless steel, can be fitted on the left or right side as required, snap-in function (115.7250.1 and 115.7550.1).

Attention:

All basic models without leg support system.

Please choose from four different systems. (See page 14)

Mobility available. (See page 16)



Trendelenburg position

Back section adjustment

Height adjustment

electromotive foot-support adjustment (115.7550.1)

Technical data

Standard equipment:

Seat, back and head sections with ergonomic upholstery, rinsing basin of plastics, extensible, storage for paper rolls up to 500 mm width, adjustment of chair positions via foot control, base plate with 4 levelling screws, plastic claddings and covers in silver-grey, telescopic cladding of column and seat/back section frame powder coated acc. to colour chart, upholsteries acc. to colour chart. Connection cable of 3 m with mains plug (upon request, prepared for fixed connection to the wall/earth, without connection cable).

Power supply: 230 V, 50 Hz, max. 0.45 kW. Country specific versions available upon request.

Safe working load: 200 kg.

Important:

Examination chairs with side rails 101.1380.0 at the back section are equipped with a back section pad which is flush with the lateral back section frame, see page 23, image no. 8.

Chair can be equipped with 2 power sockets acc. to safety standards EN 60601-1! See accessories! Country specific versions available upon request.

Powder coated finish:

High quality multilayer gloss paint of extreme knock and scratch resistance. Easy to clean and to disinfect. Resistant to climatic conditions. Available in SCHMITZ colours acc. to colour chart (without surcharge).

Further optional colours acc. to RAL-colour chart at extra charge. Model No. 100.0510.0.


Upholstery:

High quality, hard wearing foam rubber with leatherette cover. Available in SCHMITZ colours acc. to colour chart without surcharge (classic and comfort qualities).

The following information is requested upon order:

Colour of upholstery: see colour chart! Colour of powder coating of telescopic steel casing and seat/back frame: see colour chart!

Positionings, Dimensions:	115. <i>7</i> 150.1	115.7250.1	115.7550.1
	600-900 mm*	600-900 mm*	600-900 mm*
4-2°	550 mm*	550 mm*	550 mm*
128°-180°	850-1,150 mm*	850-1,150 mm*	850-1,150 mm
1,270	600-900 mm*	600-900 mm*	600-900 mm*
52°	0 - 52°	0 - 52°	0 - 52°
1190	+19° - 19°	+ 19° - 19°	+19° - 19°
		Foot so lowere	upports can be ed to 200 mm abo



156 kg

156 kg = standard equipment = at extra charge

Foot supports, electr. adjustable

Net weight (w/o access.)

floor level with seat section

165 kg

^{*} in connection with mobility 101.2300.0 please add 75 mm. Design and dimensions are subject to change.

medi-matic[®] Series 115 Accessories for all disciplines

Foot supports (pair) 101.4420.1

with integrated, powder coated handles, can be swivelled to the side, lockable. Leatherette covers for handles acc. to colour chart. Plastic foot support covers of transparent PU material.

2 Leg supports, Göpel type (pair) 101.4550.0 with integrated, powder coated handles. Leatherette covers for handles acc. to colour chart. Leg supports with integral foam upholstery in silver-grey, including fastening strap, rod of stainless steel 18/10.

3 **Göpel leg support (piece) 101.2270.0** covered integral foam upholstery in silver-grey, including fastening strap, rod of stainless steel 18/10, excluding attachment clamp. (requires 101.1370.0 and 101.1670.0)

Side rails (pair) 101.1370.0 for the seat section, stainless steel 18/10, 25 x 10 mm, 290 mm long.

Attachment clamp (piece) 101.1670.0 revolving, stainless steel 18/10, for installation on side rails.

3
Hand grip (piece) 101.1580.0
integral foam upholstery in silver-grey,
for installation on side track 101.1370.0.
(only in combination with Göpel leg supports
101.2270.0)

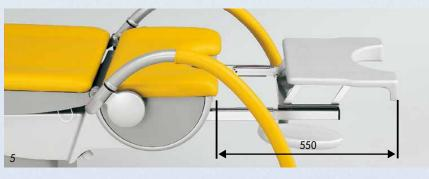
leg support system with adjustable heel/calf troughs, grey plastic, can be swivelled to the side, integrated handles of circular tube in the same colour as the chair. Attachment elements in stainless steel 18/10, for installation on side rails. (require 101.1370.0)





















Leg plate 101.4450.0
extensible, integrated into seat section frame, with integral foam pad, grey (L 340 x W 470 x H 20 mm).
Safe working load: 50 kg.
(subsequent fitting possible)

Leg plate 101.4470.0
push-in plate, upholstered
(L 620 x W 550 x H 45 mm),
leatherette cover acc. to colour chart.
Safe working load: 50 kg.
(subsequent fitting possible)

Intermediate upholstery 101.4460.0 push-in-upholstery of integral foam, grey, for extensible leg plate 101.4450.0. (subsequent fitting possible)

8 Head cushion 101.3720.0

leatherette cover acc. to colour chart.

Plastic cover 101.4810.0 for the upholstery of the seat, transparent high-quality PU, Velcro fastening at the backside.

10 **LED examination light**If you are interested in further details please order our flyer No. 107 for more information.

Note: The LED examination light cannot be used in combination with the HD Video colposcope vidan®!

medi-matic® Series 115 Accessories for all disciplines

SCHMITZ Set Treatment unit with supporting arm 101.6530.0

- phase-out model –

can be rotated and swivelled, universal treatment set for instruments, medication, disposable material etc., can be fitted to the chair, RH or LH fitting, safe working load 5 kg.

Shelf with supporting arm 101.6540.0 can be rotated and swivelled, e.g. for instruments and equipment. Utilisable space: 309 x 285 mm, safe working load 10 kg.

Paper roll 100.1760.0

400 mm wide, stored into the integrated compartment.

2 Power sockets 101.4900.0 for 115.7150.1 acc. to EN 60601-1.

(subsequent fitting not possible)

2 Power sockets 101.4910.0 similar to 101.4900.0, but "Swiss type" socket (subsequent fitting not possible)

5 2 Power sockets 101.6800.0 for 115.7250.1 and 115.7550.1

according to EN 60601-1, activation of 1 socket by manual control unit. (subsequent fitting not possible)

2 Power sockets 101.6810.0 similar to 101.6800.0, but "Swiss design". (subsequent fitting not possible)

Other country-specific sockets available on request.

Foot rest for the doctor 101.4750.0

stainless steel

(not possible in combination with the gyro flushing basin 101.4940.0/101.4990.0 and the instrument disposal 101.2040.0)

Mounting step 101.4520.0

fixed to the chair, movable, tread of plastic material in silver-grey, (not possible in combination with mobility 101.2300.0, gyro flushing basin 101.4940.0/101.4990.0 or instrument disposal 101.2040.0).

Plastic covers (pair) 101.4800.1 of transparent material, as foot support protection.

Mobility 101.2300.0

4 double castors, Ø 75 mm, lockable and electrically conductive. (subsequent fitting possible)
Not available in combination with the gyro flushing basin 101.4940.0/101.4990.0 and the mounting step 101.4520.0.

May not be used for patient transport!

















Additional accessories for gynaecology







Instrument disposal 101.2040.0

of sheet steel, powder coated in the colour of the chair, fitted on the column.
Electromotive opening and closing by pressing the front panel for instrument disposal, fully extendable on telescopic rails, frame with removable 12 litre stainless steel basin (for 5 litres of liquid), plastic screen insert to collect about 15 specula. Additional stainless steel storage area.
Safe working load 8 kg.
connection cable with mains plug, connection: 100 – 240 V, 50/60 Hz, power consumption max. 20 W
Subsequent fitting (series 115.7) on request.
Country specific versions available upon request.

Can also be used in conjunction with:
Colposcope support 101.4310.0 or
SCHMITZ Set with supporting arm
101.6530.0 or shelf with supporting arm
101.6540.0

Cannot be used in conjunction with:
Footrest 101.4750.0
Mounting step 101.4520.0
Stainless steel basin 101.2010.0/101.2020.0

Lid 101.2060.0 325 x 265 mm, covers the 12 I SST container during transportation. (w/o ill.)

medi-matic® Series 115 Additional accessories for gynaecology













1+2
Colposcope support 101.4310.0
for Leisegang, Leica, Kaps and Zeiss systems,
R.H. or L.H. fitting. For Kaps and Zeiss systems,
please order necessary mounting tube with
attachment from your colposcope supplier.
(w/o colposcope)

3 Stainless steel basin, flat 101.2050.0 (surcharge) 325 x 265 x 40 mm.

4 Stainless steel basin, deep 101.2010.0 (surcharge) 355 x 325 x 65 mm.

5
Seat heating 101.4620.0
activated or switched off by manual control unit.
Average power consumption approx. 20 watts,
adjustable indication of temperature via display.
(not available in combination with gyro flushing basin 101.4940.0 or for exam. chair model no. 115.7150.1)

Recommended accessories for gynaecology



Model No.

115.7150.1/115.7250.1

1 x **101.3720.0** Head cushion 1 x **101.4620.0** Seat heating

(for 115.7250.1) 1 x **101.4900.0** 2 Power sockets

(for 115.7150.1) 1 x **101.6800.0** 2 Power sockets

(for 115.7250.1) 1 x **101.2040.0** Instrument disposal

Leg/foot support systems, optionally: 2 x 101.2270.0 Göpel-type leg supports 2 x 101.1670.0 Attachment clamps 1 x 101.1370.0 Side rails

2 x 101.1580.0 Hand grips

alternatively:

1 x **101.4420.1** Foot supports (pair)

1 x **101.4550.0** Göpel-type leg supports (pair)

alternatively:

1 x **101.2310.0** Ergo-Steps (pair) 1 x **101.1370.0** Side rails (pair)

115.7550.1

1 x **101.3720.0** Head cushion

1 x 101.4620.0 Seat heating 1 x 101.6800.0 2 Power sockets

1 x **101.2040.0** Instrument disposal

 $\begin{array}{l} \text{Leg/foot support systems, optionally:} \\ 1 \times \textbf{101.4420.1} \end{array} \text{ Foot supports (pair)} \end{array}$

alternatively:
1 x 101.4550.0 Göpel-type leg supports (pair)

vidan®

Precise, bright, easy to handle: The world's first integrated video colposcope with Full HD and 21,5" monitor

The innovative high-tech addition for gynaecological examination chairs

Ergonomic sitting position

 vidan® can be used in an optimally ergonomic, fatigue-free sitting position, thus facilitating the physician's work

Diagnostic accuracy

- High resolution images and videos in full HD quality
- Swivelling 21.5" monitor for a large-scale image display and an exact rendering of the examination field
- Integrated powerful examination light with connectible red light for external examination
- Green light plus an additional electronic green colour filter for a better visualization of tissues in Pap smears

Space and time saving

- Automatic focus and 6 to 15fold zoom at the touch of a button
- Quick and easy documentation of the examination findings by the Image/Video Save Button
- Clearly arranged control elements
- Free swivelling allowing to store the colposcope in a space-saving parking position
- Network connection allows transmission of image and video data within the surgery and the hospital

Note!

Please refer to our catalogue no. 109 for details regarding the vidan® Full HD Video Colposcope.











Space-saving parking positionThe vidan® video colposcope can be freely swivelled and positioned. If not used, it can be stored in a space-saving lateral parking position.

Illustrated models: medi-matic® 115.7550.1 with vidan® 113.0002.0

Colours: Upholstery: apple green 94 Powder coating: pure white RAL 9010 Plastic elements: silver-grey

medi-matic® Series 115 Additional accessories for urology, urodynamics

Basin with gyro flushing 101.4940.0 for models 115.7250.1 and 115.7550.1,

stainless steel 18/10, large and round basin Ø 360 mm extensible, swivel-type, lockable in any position, version for greater hygiene without profile, odour sealing by siphon trap at site (wall/floor system), water regulation activated by foot control or hand control, flexible outlet hose and connecting piece, Ø 40 mm. According to DIN EN 1717. No plastic rinsing basin as standard fitting. (No subsequent installation possible) Incl. plastic cover 101.4810.0.

Basin with gyro flushing 101.4990.0water regulation activated by foot control integrated into the base plate cladding in the 115.7150.1 model, for the rest, same execution as 101.4940.0.

Sieve 100.1840.0

round, stainless steel, for basin with gyro flushing.

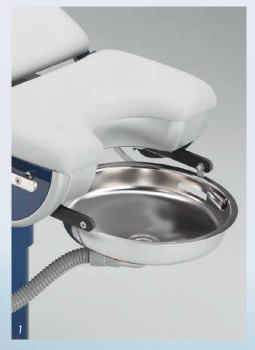
3 Bracket 101.4970.0

stainless steel, lateral storing on LHS or RHS, for basin with gyro flushing.

Rinsing basin 101.2020.0 stainless steel 18/10, W $350 \times L 325 \times D 65$ mm, with outlet, stopper and hose 3/4'', 1,200 mm long. Replaces the standard plastic rinsing basin. Incl. plastic cover 101.4810.0.

12-litres bucket 100.1350.0

stainless steel 18/10, with recess in the lid to insert hose.















Special seat section pad 101.4950.0 for Urodynamics section, W 585 mm, L 350 mm. Replaces standard seat section pad.

Adapting section 101.4960.0 as extension, two-piece, for Urodynamics section, each piece: W 220 mm, L 150 mm. (requires side rails 101.1390.0)





7 **Supporting bar 101.4980.0** for upright positioning (80°) of the back section upholstery.

8 Side rails (pair) 101.1380.0 stainless steel, 25×10 mm, fixed to back section, for the attachment of accessories, 480 mm long. (subsequent fitting not possible)

Examination chairs with side rails 101.1380.0 at the back section are equipped with a back section pad which is flush with the lateral back section frame (ill. 8).







9 **Side rails (pair) 101.1390.0** stainless steel, 25 × 10 mm, 150 mm long, for the seat section of 115.7150.1 and 7250.1 models, usable with 101.4420.1 or 101.4550.0, for fixation of the adapting section 101.4960.0 (subsequent fitting not possible)

10
Arm rest 101.0019.0
covered foam pad, antistatic, 450 mm long, with arm strap and attachment clamp, horizontally and vertically adjustable, tiltable via ball-and-socket joint, stainless steel. (requires side rails 101.1380.0)

77 Socket for potential equalisation 101.4930.0

medi-matic® Series 115 Recommended accessories for urology



Model No.

115.7150.1/115.7250.1

1 x **101.3720.0** Head cushion 1 x **101.4900.0** 2 Power sockets

(for 115.7150.1) 1 x **101.6800.0** 2 Power sockets

(for 115.7250.1)

Choice of accessories:
1 x 101.4990.0 Gyro flushing basin

(for 115.7150.1) 1 x **101.4940.0** Gyro flushing basin

(for 115.7250.1) 1 x 100.1840.0 Sieve

1 x **101.6600.0** Drain gutter for fluids

1 x 101.2020.0 Rinsing basin with outlet

1 x 100.1350.0 12 l bucket

1 x 101.6600.0 Drain gutter for fluids

Lea/foot support systems, optionally:

2 x **101.2270.0** Göpel-type leg supports 2 x **101.1670.0** Attachment clamps

1 x **101.1370.0** Side rails

2 x 101.1580.0 Hand grips

alternatively: 1 x 101.4420.1 Foot supports (pair)

alternatively:

1 x 101.4550.0 Göpel-type leg supports (pair) 1 x 101.1380.0 Side rails (pair) 1 x 101.0019.0 Arm rest (pc.)

115.7550.1

1 x **101.3720.0** Head cushion 1 x **101.6800.0** 2 Power sockets

Choice of accessories:
1 x 101.4940.0 Gyro flushing basin
1 x 100.1840.0 Sieve

1 x **101.6600.0** Drain gutter for fluids

1 x **101.2020.0** Rinsing basin with outlet 1 x **100.1350.0** 12 l bucket

1 x 101.6600.0 Drain gutter for fluids

Leg/foot support systems, optionally: 1 x **101.4420.1** Foot supports (pair)

alternatively:

1 x 101.4550.0 Göpel-type leg supports (pair)
1 x 101.1380.0 Side rails (pair)
1 x 101.0019.0 Arm rest (pc.)



Recommended accessories for urodynamics



Model No.

115.7150.1/115.7250.1

1 x **101.4950.0** Special pads 1 x **101.1390.0** Side rails, pair

1 x 101.4960.0 Adapting section 1 x 101.4970.0 Bracket* 1 x 101.4980.0 Supporting bar

Leg/foot support systems, optionally: 2 x **101.2270.0** Göpel-type leg supports

2 x **101.1670.0** Attachment clamps 1 x **101.1370.0** Side rails

2 x 101.1580.0 Hand grips

1 x **101.4420.1** Foot supports (pair)

alternatively:

1 x 101.4550.0 Göpel-type leg supports (pair)

1 x **101.1380.0** Side rails (pair) 1 x **101.0019.0** Arm rest (pc.)

115.7550.1

1 x **101.4950.0** Special pads 1 x **101.1390.0** Side rails, pair

1 x 101.4960.0 Adapting section 1 x 101.4970.0 Bracket* 1 x 101.4980.0 Supporting bar

Leg/foot support systems, optionally: 1 x **101.4420.1** Foot supports (pair)

alternatively:

| 1 x 101.14550.0 Göpel-type leg supports (pair) | 1 x 101.1380.0 Side rails (pair) | 1 x 101.0019.0 Arm rest (pc.)

*Note:

This bracket is required for lateral storage of the gyro flushing basin 101.4940.0 or 101.4990.0.





arco High level of comfort, first-class design

The new arco combines excellent design with state-of-the-art technology and great value for money.

Ergonomic

In combination with the individually adjustable head cushion attached magnetically to the chair, the head section cushions, back cushions, and seat cushions have a special convex shape and offer patients pleasant and comfortable seating. With an access height of only 550 mm, even older or physically challenged patients can easily take a seat on the chair, and even at its lowest level, the seat position remains horizontal.

Strong

Designed for a working load of 250 kg, the chair offers great safety and many treatment options even for adipose patients.

Time-saving

Optimised adjustment speed and up to four freely selectable memory positions (depending on model) allow quick adjustment to the relevant position.

Functional

The deep gyn. cut-out of 155 mm offers improved access to the examination area. Even if the patient is in a position of pelvic elevation, the rinsing basin stays horizontal.

Mobile

Concealed castors (optional) make the examination chair a mobile unit, enabling flexible use of the treatment area and room layout. The central locking mechanism allows fast and secure positioning.

Hygienic

Level, enclosed areas and the absence of corners and edges make for improved hygienic conditions and easy cleaning. Even the area under the arco can be cleaned thanks to its mobility (optional).









arco combined with Orbit A clear design concept for gynaecological surgeries



Whether it's the low access height, making it easier for patients to take their seat, a memory function allowing a quick adjustment to the relevant position or the deep gyn. cut-out, which facilitates the examination - arco is designed for the special requirements of daily medical practice.

arco chairs are perfectly supplemented by Orbit - the modular supply and disposal concept for gynaecological workplaces, which can be adjusted to every set-up. arco thus forms part of a particularly functional furnishing concept that is available in many attractive colour schemes.

For further information on our Orbit range, please see pages 42 – 55.



Colours in the illustration: arco: upholstery raspberry red 103 powder coating white aluminium RAL 9006 plastic elements silver-grey

Swivel stool: upholstery raspberry 103

Orbit: cabinet bodies white aluminium RAL 9006 front panels heather violet RAL 4003 bar handles semicircular white aluminium RAL 9006 plastic elements silver-grey

arco for gynaecology **C**€



Description

arco 100 114.8500.0

Examination and treatment chair, electromotive pelvic elevation. Back section attached to seat section at fixed angle (50°), seat height adjustable from 550 mm to 1,000 mm by pelvic elevation. Adjustment functions activated by foot control.



arco 100 M 114.8600.0

Examination and treatment chair, same as 114.8500.0 model, but with additional memory function for two positions. Adjustment and memory functions activated by hand and foot control.

arco 200 M 114.8700.0

Examination and treatment chair, with memory function for four positions, pelvic elevation and **foot supports** (accessory) adjustable by electromotor, back section attached to seat section at fixed angle (50°), seat height adjustable from 550 mm to 1000 mm by pelvic elevation. Adjustment and memory functions activated by hand and foot control.



Attention! All basic types withou

All basic types without leg positioning system, please choose from three options! (page 32/33)



Illustrations: arco colours: upholstery lime 99 powder coating white aluminium RAL 9006 plastic elements silver-grey



Hand and foot control

- Flexible positioning of the detachable foot control for a stress-free and comfortable working environment
- Saves and retrieves up to 4 memory positions
- Soft start-up of the chair movements
- Control of all motion sequences through foot and hand controls

Standard equipment:

Ergonomic upholstery on seat, back rest and head rest, SST rinsing basin, in plastic frame, fixed in position with swinging mechanism, detachable, 325 x 175 x 65 mm $(W \times D \times H)$ 2.5 I volume. Magazine for holding paper roll of 400 or 500 mm width, max. diam. 140 mm, possibility to cover either the back and seat section or only the seat section with paper. With foot control, base plate with 4 levelling screws, silver-grey plastic cladding, frame powder coated according to our colour chart. Upholstery according to colour chart. Foot support mounts for quick removal or individual swivelling on a horizontal level of foot supports or Göpel-type leg supports with integrated handles (not available for equipment with side rails).

Connection cable 3 m with mains plug. Connection: 100 - 240 V, 50/60 Hz, max. 0.94 kW. Country-specific versions on request.

Net weight approx. 96 kg (Model nos. 114.8500.0 and 114.8600.0) Net weight approx. 100 kg (Model no. 114.8700.0)

Safe working load: 250 kg

Powder coated finish:

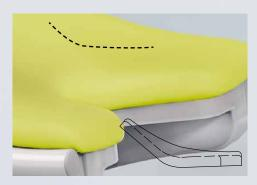
High quality powder coating. Gloss finish, extremely knock and scratch resistant. Easy to clean, resistant to disinfectants and environmental conditions. Colours available as per SCHMITZ colour chart at no extra cost.

Upholstery:

Foam material on support plate, with first-class, hard-wearing leatherette coverings. Colours available as per SCHMITZ colour chart at no extra cost (classic and comfort).

When ordering:

Please state the following when ordering a chair from the arco series: Upholstery colour see colour chart, powder coating for frame see colour chart

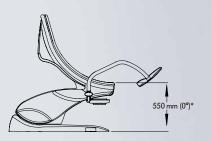


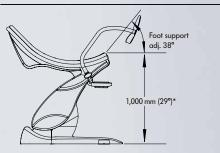
Seat profile formed straight for a relaxed and professional examination position.

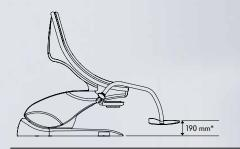


Chrome nickel steel rinsing basin, in plastic frame, fixed in position with swinging mechanism

Positionings, Dimensions:







Base plate 1,134 x 605 mm

Width of upholstery: 595 mm (seat section) to 650 mm (back section) Thickness: 50 mm

* +11 mm in connection with mobility 101.0466.0. Design and dimensions are subject to change.



Pelvic elevation 114.8500.0 to 114.8700.0

Electromotive adjustment of foot supports 114.8700.0

arco Leg support systems

Foot supports (pair) 101.0456.0

with integrated handles, powder coated according to colour chart, can be swivelled to the side, lockable. Plastic covers of transparent material as protection for the foot supports.

Leg supports, Göpel type, with integrated handle (pair) 101.0457.0 with integrated handles, powder coated according to colour chart, leg supports with integral foam upholstery in silver-grey, including fastening strap, rod of stainless steel 18/10.

Göpel leg support (piece) 101.0459.0 integral foam upholstery in silver-grey, including fastening strap, rod of stainless steel 18/10, without attachment clamp. (requires side rails 101.0461.0 and 101.1670.0 attachment clamps).

Attachment clamp (piece) 101.1670.0 revolving, stainless steel 18/10, for installation on side rails.

Side rails (pair) 101.0461.0

for the seat section, stainless steel 18/10, 25×10 mm, 290 mm long.









arco Accessories

Leatherette cover (pair) 101.0473.0 for integrated handles of foot supports, according to colour chart, with zip fastener.

Leatherette cover (pair) 101.0474.0 for integrated handles of Göpel-type leg supports, according to colour chart, with zip fastener.

3 Cushion 101.0472.0

with magnetic attachment, leatherette cover according to colour chart.

Protective covers (pair) 101.0475.0 for foot supports.

Protective cover 101.0476.0 (upon request) of transparent plastic material, for seat section. (w/o ill.)

Paper roll 101.0489.0 500 mm wide, for storing in the integrated compartment.

Rinsing basin
with convenient holder 101.0495.0
to maintain horizontal position; basin made of
chrome nickel steel with plastic frame
325 x 175 x 65 mm (W x L x H), 2.5 litre volume.

























7 Side rail (piece) 101.0462.0

for the seat section, stainless steel 18/10, 25×10 mm, 150 mm long.

2 Power sockets 101.0482.0

acc. to EN 60601-1. (subsequent fitting not possible)

2 Power sockets 101.0483.0

similar to 101.0482.0, but "Swiss type" socket, subsequent fitting not possible. (w/o ill.)

Socket for potential equalisation 101.0481.0

Colposcope support 101.0467.0 for Leisegang, Leica, Kaps and Zeiss systems, RHS or LHS fitting. For Kaps and Zeiss systems, please order required mounting tube with attachment from your colposcope supplier. (w/o colposcope)

LED Ambient illumination 101.0487.0 (upon request)

LED illumination on both sides above the colour panel, choice of 13 different colours, interchangeable thanks to a switch under the colour panels, tone-in-tone colour shade already adapted to the selected pad colour (white LED for brown, black and grey pads).

Colour panel 101.0488.0

Coloured panel, in line with colour of pads.

Doctor's foot support 101.0469.0 LH mounting, patient's POV.

Doctor's foot support 101.0468.0 RH mounting, patient's POV. (w/o ill.)

Mobility 101.0466.0 2 swivel-type double castors, Ø 75 mm, 4 fixed-type castors Ø 50 mm, electrically conductive, with central lock (retrofittable).

Note:

Must not be used for patient transport!

arco

Examination and Treatment Chair for Proctology

- Excellent design, most modern technology and a strong price – performance ratio
- Low basic height allows the patients to take its seat with ease
- Electromotive foldable seat section
- Safe positioning of the patient with foldable seat section by electrical shutdown
- Electromotive adjustment of Trendelenburg position and seat section
- Ergonomic leg and foot support system with integrated armrests for a relaxed and professional examination position
- Many different colours for upholstery and powder coating acc. to SCHMITZ colour range
- Variable fit-out options with an extensive assortment of accessories
- Easy to keep clean and hygienic due to smooth, closed surfaces

The arco 114.6600.1 control concept

- Illuminated graphics display to indicate all chair functions
- Electronic diagnosis function
- 1 additional programmable key e.g. for triggering of a cold light source with integrated sockets
- Storage and display of 8 memory positions (treatment positions/ physician's selection)
- Soft start-up of chair adjusting movements
- Foot and hand operation for the control of all adjustments





Functions and Leg Support Systems

1 Low basic height for comfortable mounting position

2 Large adjustable range from Trendelenburg position to shock position







3 Ideal examination and treatment position due to electromotive foldable seat section

4 Choice of leg support systems:

4.1 with foot rests 101.4560.1.

4.2 with Göpel-type leg supports 101.4580.0.

4.3 with Ergo-Steps 101.4570.0.





arco for proctology **C**€







Examination and Treatment Chair Model no. 114.6600.1

Electromotive Trendelenburg position and foldable seat section. Without leg support system. Memory control for 8 positionings. Activation of all functions by means of foot and hand control.

Standard equipment:

Ergonomic upholstery on seat, back rest and head, storage plate with integrated pull-out, SST rinsing basin, automatic positioning, storing space for paper roll up to 400 mm width, two integrated power sockets, acc. to EN 60601-1, (activation of one socket by manual control unit). Foot control, base plate with 4 levelling screws, plastic cladding, silver-grey, column and frame powder coated according to our colour chart.

Upholstery according to our colour chart. 3 m connection cable with mains plug. Connection: 230 V, 50 Hz, 0.3 kW Country specific versions available upon request.

Net weight approx. 121 kg Safe working load: 180 kg

Powder coated finish:

High quality multilayer gloss paint of extreme knock and scratch resistance. Easy to clean and to disinfect. Resistant to climatic conditions. Available in SCHMITZ colours acc. to colour chart (without surcharge).

Further optional colours acc. to RAL colour chart at extra charge. Model no. 100.0510.0.

Upholstery:

High quality, hard wearing foam rubber with leatherette cover. Available in SCHMITZ colours acc. to colour chart without surcharge (classic and comfort qualities).

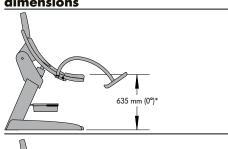
The following information is requested upon order:

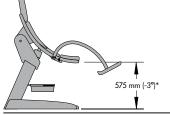
Colour of upholstery: see colour chart! Colour of powder coating of steel casing and seat/frame: see colour chart!

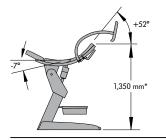
Important:

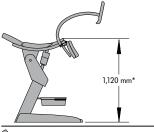
Automatic security stop with foldable seat section in Trendelenburg position.

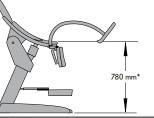
Adjustment functions and dimensions











Base plate 960 x 565 mm

Upholstery width 565 mm (seat section) up to 695 mm (back section)

 * in connection with mobility 101.0223.0 please add 75 mm. Design and dimensions are subject to change.

Accessories























Foot support (pair) 101.4560.1

with integrated, powder coated handlebars, can be swivelled and locked. With one pair of plastic

Göpel leg support (pair) 101.4580.0 with integrated, powder coated handlebars, integral foam pads in silver-grey, with straps,

Ergo-Steps (pair) 101.4570.0

stainless steel rod 18/10.

Leg support system with adjustable heel/calf troughs, grey plastic, can be swivelled to the side, integrated handles, circular tube powder-coated to match the exam. chair.

Leatherette covers (pair) 101.4850.0 for handles (101.4560.1 and 101.4570.0) with zipper, acc. to colour chart.

Leatherette covers (pair) 101.4860.0 for handles (101.4580.0), with zipper, acc. to colour chart.

Mobility 101.0223.0 for model 114.6600.1, 4 double castors, Ø 75 mm, lockable and electrically conductive. (subsequent fitting not possible)

may not be used for patient transport!

Head cushion 101.3730.0 incl. Velcro, leatherette cover acc. to colour chart.

Plastic covers (pair) 101.4800.1 of transparent material, to protect the foot supports.

9
Storage plate with integrated pull-out SST rinsing basin – included as standard – with support for mounting on the chair column (not screwed), powder coated in the same colour as the chair to support a cold light source. Dimensions: 340 x 370 mm.
Safe working load 10 kg. rinsing basin 350 x 325 x 65 mm (W x D x H)

Paper roll 100.1760.0 400 mm wide, for placing into the integrated storing space with removable back upholstery.

Orbit The modular Supply and Disposal System for Gynaecology and Proctology workplaces

Orbit puts everything within reach.

Because this modular equipment concept was developed in close cooperation with gynaecologists, with an emphasis on functionality, flexibility and costeffectiveness.

Orbit is mobile:

9 individual, mobile modules, which can be arranged and rearranged just as you need them.

Start out with a low investment:

The dispensing module alone will meet the daily needs of your practice.

Orbit solves the disposal problem:

A specially equipped module is designed for an easy and proper disposal of used instruments and materials.

Expandable, adaptable:

Additions and changes to the module configuration can be made whenever needed. The modules can easily be integrated even into an existing setup.

Everything within reach:

Fast, secure access thanks to a clear arrangement of instruments and materials. Flexibility provided by low-friction castors.

Quality right from the start:

Orbit is made of high-quality sheet steel with sound-absorbing insulation. It is extremely easy to care for, powder coated with a high-gloss finish, extremely scratch and impact resistant, stands up to disinfectants, and is UV and climate resistant.

Illustrated colours: modules: Cabinet bodies: white aluminium RAL 9006 Front panels: light ivory RAL 1015 Bar handles: angular, sahara beige RAL 0607030

medi-matic[®]: upholstery: hazelnut 104 powder coating: pure white RAL 9010 plastic cladding: silver-grey

Examination seat 222.1550.0 upholstery: hazelnut 104





Orbit The mobile Supply and Disposal System



Illustrations:

cabinet bodies: white aluminium RAL 9006 front panels: pastel orange RAL 2003 bar handles: angular, pure white RAL 9010 plastic elements: silver-grey

 $medi\text{-}matic^{\text{\tiny{\$}}}\text{:}$

upholstery: mandarin 98 powder coating: white aluminium RAL 9006 plastic elements: silver-grey

Swivel stool 222.2760.0 upholstery: mandarin 98

photo above right: Orbit module 426.5040.0 cabinet body: white aluminium RAL 9006 front panels: pastel orange RAL 2003 bar handles: angular, pure white RAL 9010 plastic elements: silver-grey

Orbit module 426.0020.0 cabinet body: white aluminium RAL 9006 front panels: colza yellow RAL 1009050 bar handles: semicircular, leaf green RAL 1206050 plastic elements: silver-grey



Orbit









4-5 Built-in heating plate for preheating of specula.

Temperature setting and monitoring via display, adjustable up to max. 40 °C / 104 °F.





















- 6 Easy lifting out of drawers, no tools required.
- 7
 Simply removable drawer fronts for easy cleaning.
- 8 Drawers with automatic pull-in and Airmatic damping. Closed drawer rails. Full pull-out for optimal use and hygiene.
- The dispensing modules are fitted with a plastic cover plate with 3-sided formed edge.
- 10 Four antistatic twin castors \varnothing 50 mm for mobility. Fully surrounded by a plastic bumper for impact protection.
- 11 Semicircular or angular bar handle.
- 12 Disposal module 427.0010.0. Electromotive opening through sensor technology. Removable top, removable 20 l plastic container.





Orbit Dispensing and disposal modules, mobile

Model no.

426.0010.0



Description

Dispensing module

dimensions: 625 x 760 x 530 mm (W x H x D) 2 drawers Type 6 D, 1 drawer Type 6 G. A preheating element model no. 401.0401.0 (accessory) can be installed in the two drawers Type 6 D.

426.0020.0



Dispensing module

dimensions: 625 x 760 x 530 mm (W x H x D) 4 drawers Type 6 D. A preheating element model no. 401.0401.0 (accessory) can be installed in the top two drawers Type 6 D.

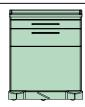
426.0030.0



Dispensing module

dimensions: 625 x 760 x 530 mm (W x H x D) 2 drawers Type 6 B, 1 drawer Type 6 D, 1 drawer Type 6 G. A preheating element model no. 401.0401.0 (accessory) can be installed in the drawer Type 6 D

426.0040.0



Dispensing and disposal module

dimensions: $625 \times 760 \times 530$ mm (W x H x D) 1 drawer Type 6 B, 1 drawer Type 6 D, 1 refuse drawer, electromotive opening by tapping on the panel, mechanic closing, with removable SST container, 12 I cap., (for 5 litres of liquid), plastic basket, to accommodate approx. 15 specula and plastic refuse container, 8 I cap, pedal for central locking of castors. A preheating element model no. 401.0401.0 (accessory) can be installed in the drawer Type 6 D







Model no.

Description

426.5010.0



Dispensing module dimensions: 625 x 995 x 530 mm (W x H x D) with moulded top made of ABS*, silver-grey colour, with treatment set accommodating instruments, medicines, disposables etc., 2 drawers Type 6 D, 1 drawer Type 6 G. A preheating element model no. 401.0401.0 (accessory) can be installed in the two drawers Type 6 D.

426.5020.0



Dispensing module

dimensions: 625 x 995 x 530 mm (W x H x D) with moulded top made of ABS*, silver-grey colour, with treatment set accommodating instruments, medicines, disposables etc., 4 drawers Type 6 D. A preheating element model no. 401.0401.0 (accessory) can be installed in the top two drawers Type 6 D.

426.5030.0



Dispensing module

dimensions: 625 x 995 x 530 mm (W x H x D) with moulded top made of ABS*, silver-grey colour, with treatment set accommodating instruments, medicines, disposables etc., 2 drawers Type 6 B, 1 drawer Type 6 D, 1 drawer Type 6 G. A preheating element model no. 401.0401.0 (accessory) can be installed in the drawer Type 6 D

426.5040.0



Dispensing and disposal module

dimensions: $625 \times 995 \times 530$ mm (W x H x D) with moulded top made of ABS*, silver-grey colour, with treatment set accommodating instruments, medicines, disposables etc., 1 drawer Type 6 B, 1 drawer Type 6 D,

1 refuse drawer, electromotive opening by tapping on the panel, mechanic closing, with removable SST container, 12 I cap., (for 5 litres of liquid), plastic basket to accommodate approx. 15 specula and plastic refuse container, 8 I cap, pedal for central locking of castors.

A preheating element model no. 401.0401.0 (accessory) can be installed in the drawer Type 6 D

427.0010.0



Disposal module

dimensions: 365 x 565 x 465 (W x H x D) Mobile, 4 pc. twin plastic castors diam. 50 mm, sensor lid made of plastic, colour black, casing made of ABS*, silver-grey colour, removable plastic refuse container, 20 l cap.

^{*}ABS = Acrylonitrile-Butadiene-Styrene

Accessories for dispensing and disposal modules

Model no.	Description	Model no.	Description	Model no.	Description
401.0401.0	Preheating element CE/93/42/EEC for drawer Type 6 D. Setting and monitoring of temperature via display, adjustable up to max. 40 °C /104 °F, for instruments (e.g. specula). Input supply voltage 100 - 240 V, 50/60 Hz, average power consumption 20 Watt, cable with mains plug, approx. 5 m long.	401.0450.0	Lid 325 x 265 mm, SST, to cover the 12 SST container, 12 cap., during transport (w/o ill.)	401.0451.0	Lid 297 x 204 mm, made of plastic, to cover the plastic refuse container, 18 or 20 l cap., during transport (w/o ill.)
401.0460.0	Basket SST with carrying handles, for 5 litres of liquid, to accommodate approx. 15 specula, for disposal module 427,0010.0.	400.0505.0	Prawer organizer 498 x 376 x 55 mm (W x D x H), two rows, for drawer Type 6 D, disassembled, anodized aluminium frame, comprising: 1 pc. longitudinal divider made of SAN** and 2 pc. lateral dividers made of SAN**. (does not fit into a drawer with integrated preheating 401.0401.0!)	400.0506.0	Drawer organizer 498 x 376 x 35 mm (W x D x H), three rows, for drawer Type 6 B, disassembled, anodized aluminium frame, comprising: 2 pc. longitudinal dividers made of SAN**.

400.0507.0



Drawer organizer

 $498 \times 376 \times 55$ mm (W x D x H), two rows, for drawer Type 6 D, iwo rows, for arawer Type 6 D, disassembled, anodized aluminium frame, comprising:

1 pc. longitudinal divider made of SAN** and 2 pc. lateral dividers made of SAN**. (does not fit into a drawer with integrated preheating 401.0401.0!) 400.0508.0



Drawer organizer 498 x 376 x 35 mm (W x D x H), three rows, for drawer Type 6 B, disassembled, anodized aluminium frame, comprising: 2 pc. longitudinal dividers made of SAN**.

****SAN** = Styrene-acrylonitrile resin

Dispensing and disposal modules Model and material description

Cabinet bodies

self-supporting construction made of electrolytically galvanized and phosphatized sheet steel, sandwich construction, double-skinned execution, single-skinned rear panel, sound damped and thermally insulated high rigidity, smooth inner and outer surfaces.

Drawer fronts

Exchangeable front panels made of electrolytically galvanized and phosphatized sheet steel, with rounded edges, sound damped and thermally insulated, circumferential silicone sealing profile

Drawers

drawers completely made of electrolytically galvanized and phosphatized sheet steel, powder-coated in white aluminium RAL 9006. Covered, sound-damped drawer rails with full pull-out, automatic pull-in function and Airmatic shock absorber system, high retention force, tool-free drawer removal. Safe working load: 20 kg.

Interior drawer dimensions (Usable size W x H x D) Type 6 B 504 x 51 x 381 mm Type 6 D 504 x 126 x 381 mm Type 6 G 504 x 276 x 381 mm

Drawer handles

semicircular or angular handle, made of high-pressure diecast zinc, hole spacing 192 mm. The surface is resistant to chemicals, easy to clean and to disinfect. drawer handles matte chromium-plated or with a polyester powder coating according to the drawer front or individually according to our colour chart.

Castors

Modules with 4 double castors Ø 50 mm, el. conductive. Chassis cover made of ABS, silver-grey colour.

Worktop

Seamless worktop made of ABS, silver-grey colour, scratch resistant and disinfectant proof, profile edge on three sides, sealed reverse side.

Powder coated finish

A high quality polyester powder coating, a high gloss surface, extreme shock and scratch resistance, easy to clean, disinfectant-proof and climate resistant.

Standard colours of cabinet body grey-white RAL 9002 or white aluminium RAL 9006 or grey aluminium RAL 9007.

Special colours for cabinet body according to colour chart on page 56 at a surcharge, ref. 401.0801.0.

For drawer fronts and handles all colours according to our colour chart are available without surcharge.

Further RAL colours are available upon request.

Ordering instructions:

When placing an order, please indicate:

Worktop for module: silver-grey

cabinet body: RAL 9002, RAL 9006, RAL 9007 (standard) or according to our colour chart at a surcharge

Fronts: according to our colour chart

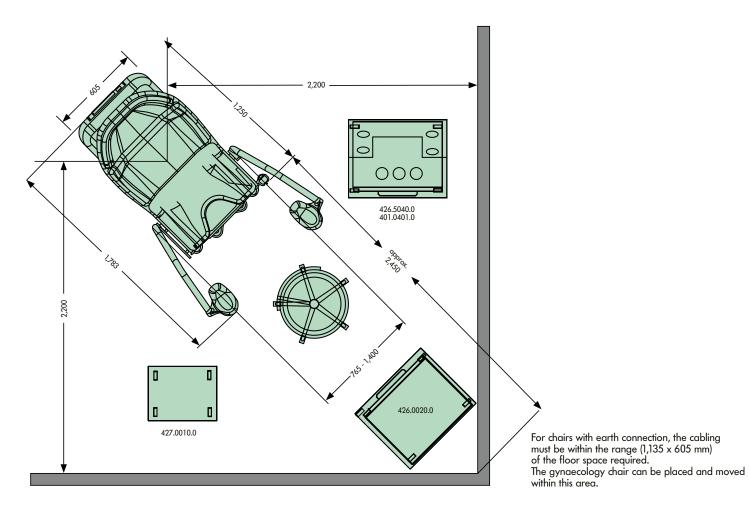
Semicircular drawer handles: according to our colour chart or matte chromium-plated

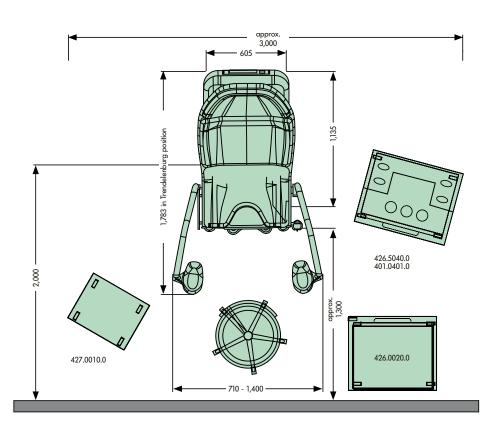
Angular drawer handles: according to our colour chart or matte chromium-plated

Orbit design examples









Colours for powder coated finishes, upholsteries and plastic elements

Powder coated finishes You have a wide choice for designing your furnishings entirely according to your taste. With our range of colours numbering in excess of 40 and the numerous combination variants there are no wishes, which cannot be fulfilled. grey white RAL 9002 colza yellow RAL 1009050* light green RAL 6027 Whether muted or cheerful, classical or modern, elegant or extravagant you are guaranteed to quickly find the matching colour tone in our range. Use your choice of colour to achieve a positive effect on your patients. For this we would recommend to you, pure white RAL 9010 signal yellow RAL 1003 lemon green RAL 1008060* for example, an optimistic yellow, a soothing blue or a relaxing green. Please use the online colour configurator on our homepage: www.schmitz-soehne.com to view possible colour combinations. We would be delighted to advise you alabaster grey RAL 0007500* pastel orange RAL 2003 leaf green RAL 1206050* please feel free to contact us. light grey RAL 7035 light ivory RAL 1015 white blue RAL 2408015* light blue RAL 2606030* anthracite grey RAL 7016 sahara beige RAL 0607030* jet black RAL 9005 antique pink RAL 3014 sapphire blue RAL 5003 white aluminium RAL 9006 heather violet RAL 4003 Bar handles also available grey aluminium RAL 9007 vermilion RAL 2002 matt chrome plated.



Online colour configurator: You choose the colour



Discover new, colourful worlds

With the SCHMITZ online colour configurator, you can try out various colour combinations and consider them at your leisure.

With a total of 22 upholstery colours and 22 colours for powder-coated finish, you have many options to create colourful highlights in your surgery.

Whether muted or cheerful, classic or modern, elegant or extravagant - with our tool, you will certainly find the right colour for you in no time at all.

Be inspired:

www.schmitz-soehne.com





SCHMITZ u. Söhne GmbH & Co. KG

P. O. Box 14 61 58734 Wickede (Ruhr) Germany (postal address) Zum Ostenfeld 29 58739 Wickede (Ruhr) Germany (visiting address) T +49 (0)2377 84 0 F +49 (0)2377 84 135 www.schmitz-soehne.com export@schmitz-soehne.de

Technical service, hotline: T +49 (0)2377 84 549 F +49 (0)2377 84 210 service@schmitz-soehne.de

All articles including corresponding accessories marked with the CE label meet the standards for medical devices acc. to MPG and the EC regulation 93/42/EEC.




The products may only be used for their intended purpose of use. Please also observe our operating manual!




f/schmitz.soehne



Information on our establishments worldwide can be found on our website.







Our goods and services are to be understood ex works. Deliveries are effected via our authorized partners or branch offices. The company reserves the right to alter the design, construction, dimensions and finish of its products without notice. All relevant dimensions and weights are to be understood as approximate information/data. Due to technical reasons colour deviations are possible. The articles shown in this catalogue are not authorized for sale in the United States. SCHMITZ Catalogue No. 75, 01.2018 GB Nominal charge 3.00 Euro.